Loknete Dr. Balasaheb Vikhe Patil (Padmabhushan Awardee) Pravara Rural Education Society's,

Arts, Commerce and Science College, Alkuti

Tal:- Parner, Dist:- Ahmednagar- 414305

Feedback Analysis Report

Academic Year 2019-20

Prepared by

Feedback Committee

Arts, Commerce and Science College, Alkuti

Report of Analysis of Feedback on Curriculum Collected From Different Stakeholders

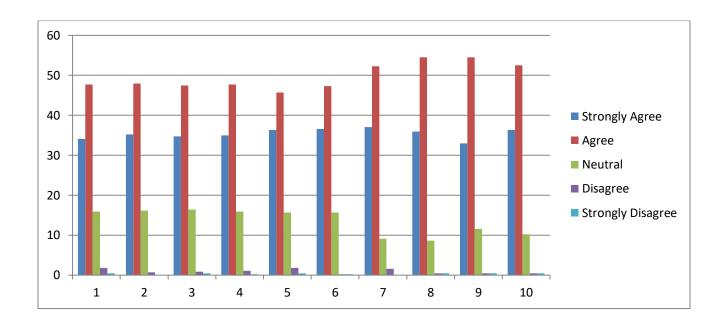
Academic Year: 2019-20

Students Feedback: 2019-20

The students are the most important stakeholders of Higher Education systems. We are collecting feedback from our students personally. We have desigened a special feedback form onsyllabus of the various programmes There are 1 .0quetions in the feedback form. Collection of feedback forms has been done from students of three different faculty as (B.A., B.Com., B.Sc.). The .analysis of feedback forms is also done We have received total 440 student's feedback. The analysis of student's feedback on syllabus is presented below.

Que.	Evaluation Points					
No.		Strongly Agree	Agree	Neutral	Disagree	Strongly Disagree
1	Curriculum updated enough.	150	210	70	08	02
	Percentage	34.09	47.72	15.90	1.81	0.45
2	Curriculum content interesting.	155	211	71	03	00
	Percentage	35.22	47.95	16.13	0.68	00
3	Whether syllabus is carrier oriented?	153	209	72	04	02
	Percentage	34.77	47.5	16.36	0.90	0.45
4	The syllabus helps in my personal development.	154	210	70	05	01
	Percentage	35	47.72	15.90	1.13	0.22
5	The syllabus is useful in clearing the concepts of subjects.	160	201	69	08	02
	Percentage	36.36	45.68	15.68	1.81	0.45
6	Curriculum applicable in your daily life.	161	208	69	01	01
	Percentage	36.59	47.27	15.68	0.22	0.22
7	Curriculum is relevant for the solution of local problems.	163	230	40	07	00
	Percentage	37.04	52.27	9.09	1.59	00
8	Rate the size of syllabus in terms of load on the student?	158	240	38	02	02
	Percentage	35.90	54.54	8.63	0.45	0.45
9	The difficulty level of the syllabus is fair.	145	240	51	02	02
	Percentage	32.95	54.54	11.59	0.45	0.45
10	Overall rating about syllabus	160	231	45	02	02
	Percentage	36.36	52.5	10.22	0.45	0.45

Students Feedback Chart: 2019-20



On an average 35.42 % students are strongly agree, 49.76 % are agree,13.51 % are neutral, 0.94% are disagree and 0.31 % are strongly disagree with the current syllabus of the various programmes designed by the SavitribaiPhule Pune University, Pune.

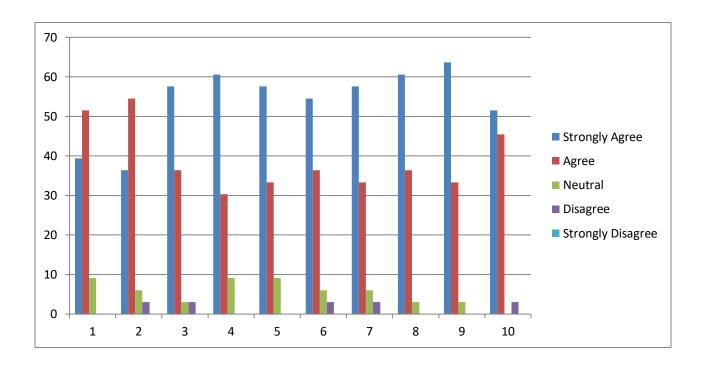


Teacher's feedback: 2019-20

We are collecting feedback from our faculty member personally. We have designed a special feedback form on curriculum development, subject review and infrastructure etc. There are 10 questions in the feedback form. Collection of feedback has been done from faculty member of three different faculties as (B.A., B.Com, and B.Sc.). The analysis of feedback form is also done. The analysis of teacher's feedback is presented below.

Que. No.	Evaluation Points	Response in %					
		Strongly Agree	Agree	Neutral	Disagree	Strongly Disagree	
1	The course content fulfills the need of students.	13	17	03	00	00	
	Percentage	39.39	51.51	9.09	00	00	
2	The allocation of the credits to the course is appropriate	12	18	02	01	00	
	Percentage	36.36	54.54	6.06	3.03	00	
3	The courses/ Syllabi designed and taught have goodbalance between theory and application.	19	12	01	01	00	
	Percentage	57.57	36.36	3.03	3.03	00	
4	The timely coverage of syllabus is possible in the mentioned number of hours.	20	10	03	00	00	
	Percentage	60.60	30.30	9.09	00	00	
5	The units/sections in the syllabus are properly sequenced.	19	11	03	00	00	
	Percentage	57.57	33.33	9.09	00	00	
6	Tests and examinations are conducted well in timewith proper coverage of all units in the syllabus.	18	12	02	01	00	
	Percentage	54.54	36.36	6.06	3.03	00	
7	The college provides adequate opportunities and support to faculty members for upgrading their skills and qualifications.	19	11	02	01	00	
	Percentage	57.57	33.33	6.06	3.03	00	
8	The prescribed books are available in the Library inSufficient numbers.	20	12	01	00	00	
	Percentage	60.60	36.36	3.03	00	00	
9	Infrastructural facilities, such as Staff rooms, class rooms and toilets are available in the College.	21	11	01	00	00	
	Percentage	63.63	33.33	3.03	00	00	
10	The administration isteacher friendly.	17	15	00	01	00	
	Percentage	51.51	45.45	00	3.03	00	

Teacher's feedback Chart: 2019-20



On an average 53.93 % students are strongly agree, 39.08 % are agree, 5.45 % are neutral, 1.51 % are disagree and 00 % are strongly disagree with the current syllabus of the various programmes designed by the SavitribaiPhule Pune University, Pune.

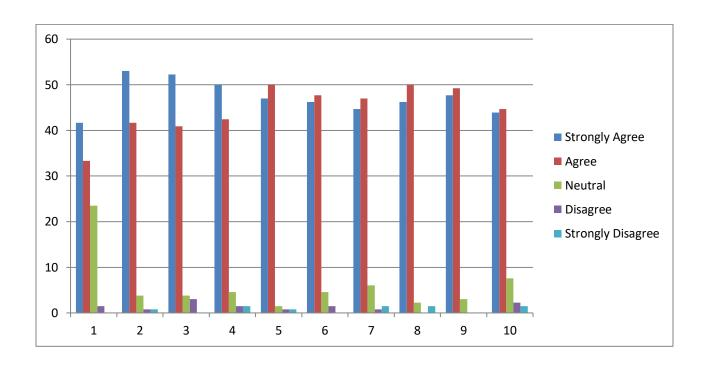


Alumni Feedback: 2019-20

Our alumni are valuable for us. They provide us the inputs regarding improvement in facilities and employability of our students. We appeal our alumni to provide there sincere feedback on curriculum. We have received total 132 alumni feedback on syllabus designed by SavitribaiPhule Pune University Pune. Based on the comments of the alumni, the analysis is done as follows:

Que.	Evaluation Points	Response in %				
No.		Strongly	Agree	Neutral	Disagree	Strongly
		Agree				Disagree
1	Need of syllabus updation.	55	44	31	02	00
	Percentage	41.66	33.33	23.48	1.51	00
2	Course curriculum intellectually stimulate you.	70	55	05	01	01
	Percentage	53.03	41.66	3.78	0.75	0.75
3	Course content is interesting.	69	54	05	04	00
	Percentage	52.27	40.90	3.78	3.03	00
4	Course curriculum fulfilling your expectations.	66	56	06	02	02
	Percentage	50	42.42	4.54	1.51	1.51
5	Programme help in developing your personality.	62	66	02	01	01
	Percentage	46.96	50	1.51	0.75	0.75
6	Courses meet contemporary requirements.	61	63	06	02	00
	Percentage	46.21	47.72	4.54	1.51	00
7	Reading material regarding curriculum is easily available.	59	62	08	01	02
	Percentage	44.69	46.96	6.06	0.75	1.51
8	Syllabus enhances employability	61	66	03	00	02
	Percentage	46.21	50	2.27	00	1.51
9	Infrastructure and Laboratory facilities available in the college.	63	65	04	00	00
	Percentage	47.72	49.24	3.03	00	00
10	Overall about teaching, administration and infrastructure facilities.	58	59	10	03	02
	Percentage	43.93	44.69	7.57	2.27	1.51

Alumni Feedback Chart: 2019-20



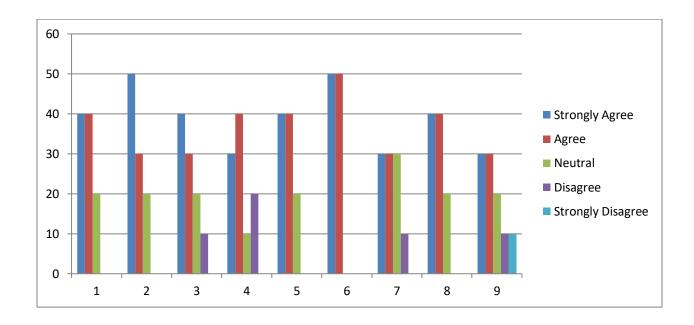
On an average $47.26\,\%$ students are strongly agree, $44.69\,\%$ are agree, $6.05\,\%$ are neutral, $1.2\,\%$ are disagree and $0.75\,\%$ are strongly disagree with the current syllabus of the various programmes designed by the SavitribaiPhule Pune University, Pune.



Employer's feedback 2019-20

Que. No.	Evaluation Points	Response in %					
		Strongly Agree	Agree	Neutral	Disagree	Strongly Disagree	
1	The course objectives are well defined and the modules are logically structured	04	04	02	00	00	
	Percentage	40	40	20	00	00	
2	The curriculum has good balance between theory and applications.	05	03	02	00	00	
	Percentage	50	30	20	00	00	
3	The curriculum has enough content for a student to acquire sufficient knowledge to secure a subject	04	03	02	01	00	
	Percentage	40	30	20	10	00	
4	The curriculum incorporates soft skills needed for employment	03	04	01	02	00	
	Percentage	30	40	10	20	00	
5	The syllabus has content for developing skills to handle problems at work place?	04	04	02	00	00	
	Percentage	40	40	20	00	00	
6	The curriculum creates interest among the students to pursue research in a particular area	05	05	00	00	00	
	Percentage	50	50	00	00	00	
7	The offered programme gives exposure through project/dissertation/in-plant training/field visit for real-life experiential Learning.	03	03	03	01	00	
	Percentage	30	30	30	10	00	
8	The curriculum provides scope for acquiring employable and entrepreneurship skills.	04	04	02	00	00	
	Percentage	40	40	20	00	00	
9	The curricular and co-curricular initiatives taken by the institute help the students to attain the required competency level.	03	03	02	01	01	
	Percentage	30	30	20	10	10	

Employer's feedbackChart:-2019-20



On an average 38.88 % students are strongly agree, 36.66 % are agree, 17.77 % are neutral, 5.55 % are disagree and 1.11 % are strongly disagree with the current syllabus of the various programmes designed by the SavitribaiPhule Pune University, Pune.

