#### Pravara Rural Education Society's,

# Arts, Commerce and Science College, Alkuti Tal:- Parner, Dist:- Ahmednagar- 414305

## **Feedback Analysis Report**

## Academic Year 2018-19

Prepared by

Feedback Committee

Arts, Commerce and Science College, Alkuti

#### Report of Analysis of Feedback on Curriculum Collected From Different Stakeholders

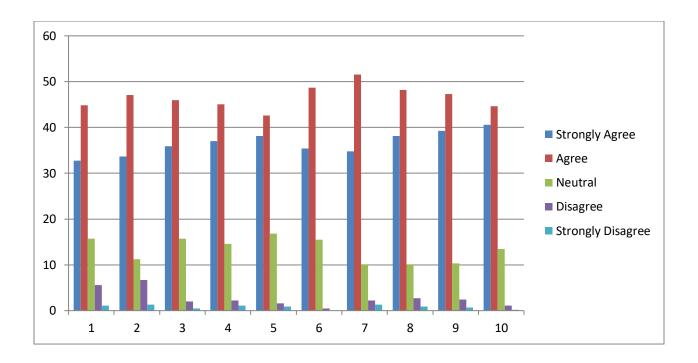
#### Academic Year: 2018-19

**Students Feedback: 2018-19** 

The students are the most important stakeholders of Higher Education systems. We are collecting feedback from our students personally. We have desigened a special feedback form onsyllabus of the various programmes There are 1 .0quetions in the feedback form. Collection of feedback forms has been done from students of three different faculty as (B.A., B.Com., B.Sc.). The .analysis of feedback forms is also done We have received total 446 student's feedback. The analysis of student's feedback on syllabus is presented below.

Que.	Que. Evaluation Points Response in %					
No.		Strongly Agree	Agree	Neutral	Disagree	Strongly Disagree
1	Curriculum updated enough.	146	200	70	25	05
	Percentage	32.73	44.84	15.69	5.60	1.12
2	Curriculum content interesting.	150	210	50	30	06
	Percentage	33.63	47.08	11.21	6.72	1.34
3	Whether syllabus is carrier oriented?	160	205	70	09	02
	Percentage	35.87	45.96	15.69	2.01	0.44
4	The syllabus helps in my personal development.	165	201	65	10	05
	Percentage	36.99	45.06	14.57	2.24	1.12
5	The syllabus is useful in clearing the concepts of	170	190	75	07	04
	subjects.					
	Percentage	38.11	42.60	16.81	1.56	0.89
6	Curriculum applicable in your daily life.	158	217	69	02	00
	Percentage	35.42	48.65	15.47	0.44	00
7	Curriculum is relevant for the solution of local	155	230	45	10	06
	problems.					
	Percentage	34.75	51.56	10.08	2.24	1.34
8	Rate the size of syllabus in terms of load on the	170	215	45	12	04
	student?					
	Percentage	38.11	48.20	10.08	2.69	0.89
9	The difficulty level of the syllabus is fair.	175	211	46	11	03
	Percentage	39.23	47.30	10.31	2.46	0.67
10	Overall rating about syllabus	181	199	60	05	01
	Percentage	40.58	44.61	13.45	1.12	0.22

#### **Students Feedback Chart:-2018-19**



On an average 36.54 % students are strongly agree, 46.58 % are agree,13.33 % are neutral, 2.70 % are disagree and 0.80% are strongly disagree with the current syllabus of the various programmes designed by the SavitribaiPhule Pune University, Pune.

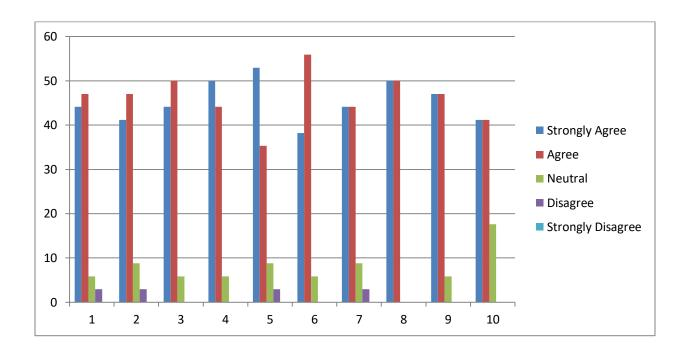


#### Teacher's feedback: 2018-19

We are collecting feedback from our faculty member personally. We have designed a special feedback form on curriculum development, subject review and infrastructure etc. There are 10 questions in the feedback form. Collection of feedback has been done from faculty member of three different faculties as (B.A., B.Com, and B.Sc.). The analysis of feedback form is also done. The analysis of teacher's feedback is presented below.

Que.	Evaluation Points	Response in %					
No.		Strongly Agree	Agree	Neutral	Disagree	Strongly Disagree	
1	The course content fulfills the need of students.	15	16	02	01	00	
	Percentage	44.11	47.05	5.88	2.94	00	
2	The allocation of the credits to the course is appropriate	14	16	03	01	00	
	Percentage	41.17	47.05	8.82	2.94	00	
3	The courses/ Syllabi designed and taught have goodbalance between theory and application.	15	17	02	00	00	
	Percentage	44.11	50	5.88	00	00	
4	The timely coverage of syllabus is possible in the mentioned number of hours.	17	15	02	00	00	
	Percentage	50	44.11	5.88	00	00	
5	The units/sections in the syllabus are properly sequenced.	18	12	03	01	00	
	Percentage	52.94	35.29	8.82	2.94	00	
6	Tests and examinations are conducted well in timewith proper coverage of all units in the syllabus.	13	19	02	00	00	
	Percentage	38.23	55.88	5.88	00	00	
7	The college provides adequate opportunities and support to faculty members for upgrading their skills and qualifications.	15	15	03	01	00	
	Percentage	44.11	44.11	8.82	2.94	00	
8	The prescribed books are available in the Library in Sufficient numbers.	17	17	00	00	00	
	Percentage	50	50	00	00	00	
9	Infrastructural facilities, such as Staff rooms, class rooms and toilets are available in the College.	16	16	02	00	00	
	Percentage	47.05	47.05	5.88	00	00	
10	The administration is teacher friendly.	14	14	06	00	00	
	Percentage	41.17	41.17	17.64	00	00	

#### Teacher's feedback Chart: 2018-19



On an average 45.24 % students are strongly agree, 46.17 % are agree, 7.35 % are neutral, 1.17 % are disagree and 00 % are strongly disagree with the current syllabus of the various programmes designed by the SavitribaiPhule Pune University, Pune.

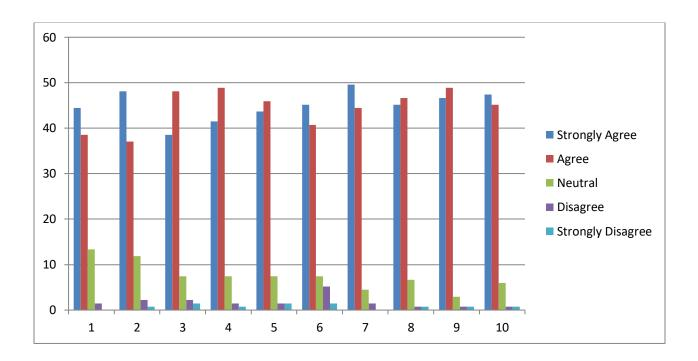


#### Alumni Feedback: 2018-19

Our alumni are valuable for us. They provide us the inputs regarding improvement in facilities and employability of our students. We appeal our alumni to provide there sincere feedback on curriculum. We have received total 135 alumni feedback on syllabus designed by SavitribaiPhule Pune University Pune. Based on the comments of the alumni, the analysis is done as follows:

Que.	<b>Evaluation Points</b>	Response in %				
No.		Strongly Agree	Agree	Neutral	Disagree	Strongly Disagree
1	Need of syllabus updation.	60	55	18	02	00
	Percentage	44.44	38.51	13.33	1.48	00
2	Course curriculum intellectually stimulate you.	65	50	16	03	01
	Percentage	48.14	37.03	11.85	2.22	0.74
3	Course content is interesting.	55	65	10	03	02
	Percentage	38.51	48.14	7.40	2.22	1.48
4	Course curriculum fulfilling your expectations.	56	66	10	02	01
	Percentage	41.48	48.88	7.40	1.48	0.74
5	Programme help in developing your personality.	59	62	10	02	02
	Percentage	43.70	45.92	7.40	1.48	1.48
6	Courses meet contemporary requirements.	61	55	10	07	02
	Percentage	45.18	40.74	7.40	5.18	1.48
7	Reading material regarding curriculum is easily available.	67	60	06	02	00
	Percentage	49.62	44.44	4.44	1.48	00
8	Syllabus enhances employability	61	63	09	01	01
	Percentage	45.18	46.66	6.66	0.74	0.74
9	Infrastructure and Laboratory facilities available in the college.	63	66	04	01	01
	Percentage	46.66	48.88	2.96	0.74	0.74
10	Overall about teaching, administration and infrastructure facilities.	64	61	08	01	01
	Percentage	47.40	45.18	5.92	0.74	0.74

#### **Alumni Feedback Chart: 2018-19**



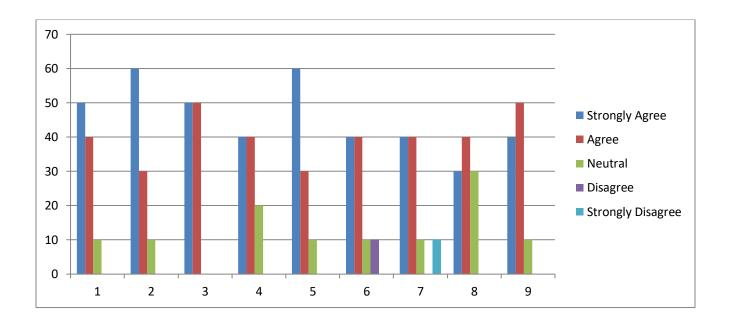
On an average 45.03 % students are strongly agree, 44.43 % are agree, 7.47 % are neutral, 1.77 % are disagree and 0.81 % are strongly disagree with the current syllabus of the various programmes designed by the SavitribaiPhule Pune University, Pune.



### **Employer's feedback 2018-19**

Que.	Evaluation Points	Response in %					
No.		Strongly Agree	Agree	Neutral	Disagree	Strongly Disagree	
1	The course objectives are well defined and the modules are logically structured	05	04	01	00	00	
	Percentage	50	40	10	00	00	
2	The curriculum has good balance between theory and applications.	06	03	01	00	00	
	Percentage	60	30	10	00	00	
3	The curriculum has enough content for a student to acquire sufficient knowledge to secure a subject	05	05	00	00	00	
	Percentage	50	50	00	00	00	
4	The curriculum incorporates soft skills needed for employment	04	04	02	00	00	
	Percentage	40	40	20	00	00	
5	The syllabus has content for developing skills to handle problems at work place?	06	03	01	00	00	
	Percentage	60	30	10	00	00	
6	The curriculum creates interest among the students to pursue research in a particular area	04	04	01	01	00	
	Percentage	40	40	10	10	00	
7	The offered programme gives exposure through project/dissertation/in-plant training/field visit for real-life experiential Learning.	04	04	01	00	01	
	Percentage	40	40	10	00	10	
8	The curriculum provides scope for acquiring employable and entrepreneurship skills.	03	04	03	00	00	
	Percentage	30	40	30	00	00	
9	The curricular and co-curricular initiatives taken by the institute help the students to attain the required competency level.	04	05	01	00	00	
	Percentage	40	50	10	00	00	

#### **Employer's feedback Chart: - 2018-19**



On an average 45.55 % students are strongly agree, 40 % are agree, 12.22 % are neutral, 1.11% are disagree and 1.11 % are strongly disagree with the current syllabus of the various programmes designed by the SavitribaiPhule Pune University, Pune.

